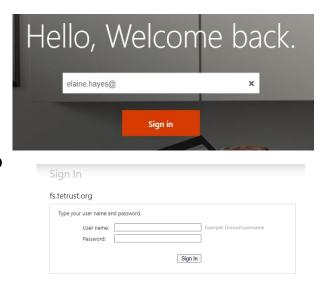
Teams - How to Login

On any web browser, e.g. Google Chrome, Internet Explorer, Safari etc, go to www office com

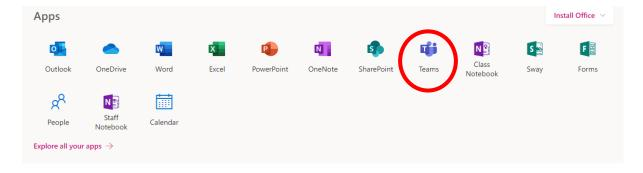


Click sign in and sign in with your full school email address.

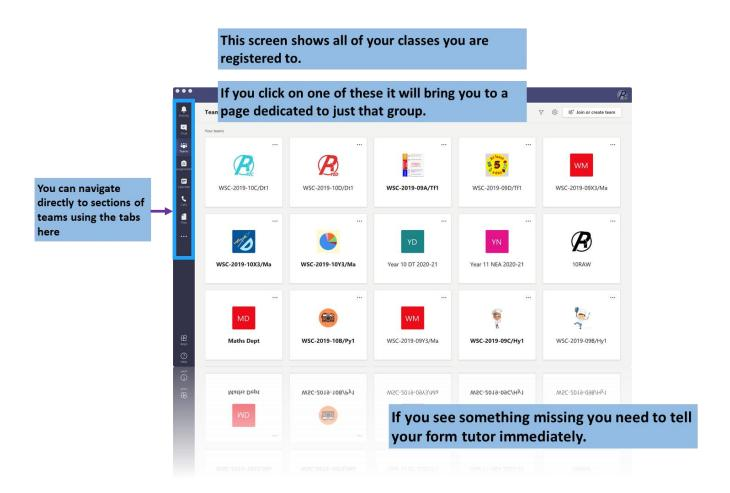
You will then be directed to the login page for the Trust - this is the start of your email address and the password you normally use to access your laptop.



Click on the Teams icon

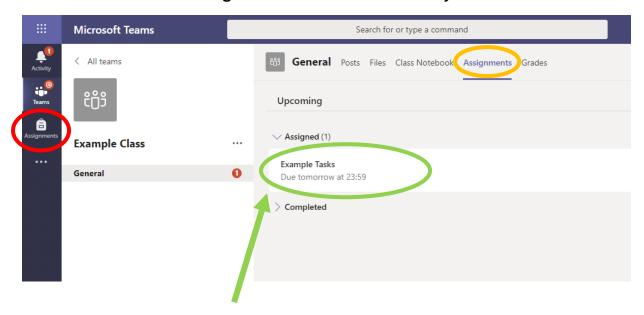


You should now see all the Teams (Classes) that your teachers have already set up for you.



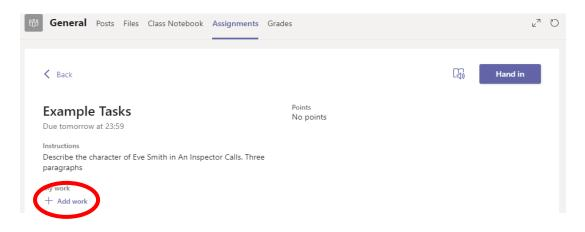
Teams - Uploading an assignment

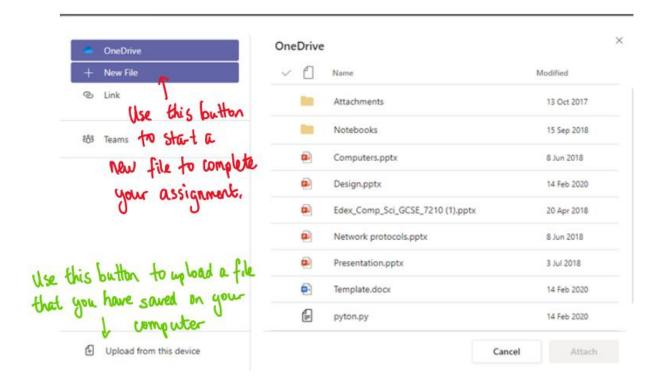
Your teacher can set an assignment for you to complete. You can access this is two different ways. You can click the assignments button in the left-hand menu to see all the different assignments set by your teacher, or you can click into your class and click on the assignments button circled in yellow.

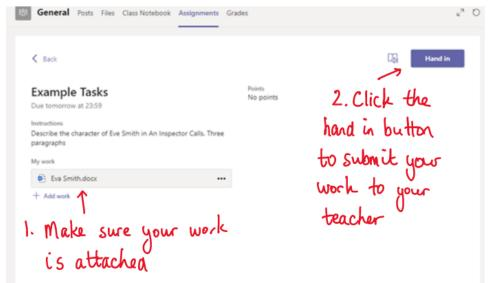


Click on the assignment to access the task.

To add your work, click on 'Add work', circled in red below. You can add a document that you have already been working on, or create a new one. Your teacher will have given you instructions on how to submit your work.

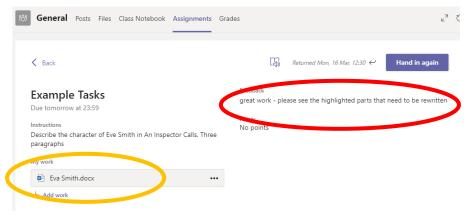






Make sure that you have your work attached. Click the hand in button. Your teacher can now look at your work and give you feedback if required.

This piece of work has been looked at by this student's teacher and been given some feedback circled in red. You can click on the file to open it and act on the feedback given to you by your teacher, before handing it in again.



If you have any questions about your work, you can pose a question to the Team in the 'Posts' section.

Teams - Joining a Virtual Classroom - Student

If a year group is sent home, teachers may use some live lessons. Instructions for joining are below.

General Posts Files Class Notebook Assignments Grades

General Posts Files Class Notebook Assignments Grades

31 October 2019

Meeting started

Collapse all

Meeting ended: 1 min 59 sec

Meeting started

Only Owners can send messages to this channel.

April Posts Files Class Notebook Assignments Grades

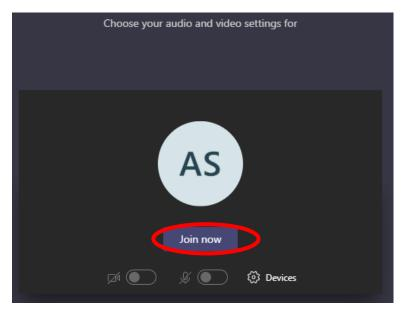
31 October 2019

Today

Meeting started

Only Owners can send messages to this channel.

If your teacher has started a virtual classroom, you will see a blue notification in your Team. Your teacher will have told you what time your lesson starts, and you can join at any time by clicking the join button circled in red.



The red circle is the camera function. Make sure that it is off. Your teacher may have told you to keep your microphone on or off - in this meeting, the teacher has asked all students to keep their microphone off unless they are asking a question. You can ask a question of your teacher using the chat function. All questions are kept in the Team after the lesson is over.

Summary of all control features

